# Registered Unemployment August 2010



Statistics Unit: www.gov.je/statistics

## Introduction

Data on people registered as unemployed and actively seeking work in Jersey is compiled and administered by the Social Security Department. Since January 2010 the States of Jersey Statistics Unit has independently analysed this anonymised data and publishes a report on a monthly basis.

When interpreting the numbers presented in this report, it should be kept in mind that there is no legal requirement for all unemployed residents of Jersey to register as actively seeking work (ASW) with the Social Security Department. The numbers shown, therefore, constitute an informative set of indicators of the level and characteristics of unemployment in the Island at the specified point in time.

The internationally comparable unemployment rate (as defined by the International Labour Organisation, ILO) is measured on an annual basis by the Jersey Annual Social Survey and also by the Jersey Census.

The numbers of people registered as unemployed and actively seeking work include people who are on the Advance to Work and Workwise schemes<sup>1</sup>.

## Summary

On 31<sup>st</sup> August 2010:

- The total number<sup>2</sup> of people registered as unemployed and actively seeking work (ASW) in Jersey was 1,290;
- The latest monthly ASW total is:
  - 40 higher than that of a month earlier, July 2010;
  - 380 higher than that of a year earlier, August 2009;
- More than a quarter of the ASW total (330 people) were teenagers aged 16-19 years; 100 teenagers were on the Advance to Work Scheme<sup>1</sup>.
- On a seasonally adjusted basis, the total number of people registered as ASW was 150 higher than the monthly average for the first six months of 2010;

<sup>&</sup>lt;sup>1</sup> The Advance to Work scheme provides 16 to 19 year olds who have left school or college with a relevant work placement and training. Workwise comprises a team of advisors in the Social Security Department who help people with special employment needs, or particular employment barriers, to prepare for and seek suitable work.

<sup>&</sup>lt;sup>2</sup> Numbers presented in this report are rounded to the nearest 10.

## **Registered Unemployed people Actively Seeking Work**

On 31<sup>st</sup> August 2010, 1,290 people were registered with the Social Security Department as unemployed and actively seeking work (ASW). Nearly two-thirds (64%) of people registered as ASW on this date (830 individuals) were receiving Income Support<sup>3</sup>.

Figure 1 shows the total number of people registered as ASW at the end of each month since January 2009 (monthly data are also shown in Annex Table A1). From September 2009 to February 2010 there was an ongoing increase in the number of people registered as ASW; the subsequent four months saw fewer people registered compared with February 2010.

The total for August 2010 is the highest recorded since February 2010, being 40 higher than in July 2010 and 380 higher than a year earlier (August 2009).

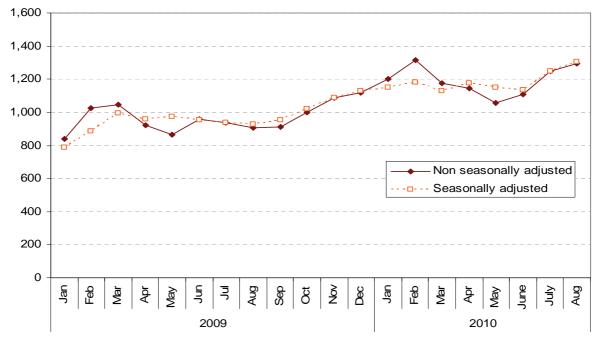


Figure 1– Total number of individuals registered as ASW, Jan 2009 – Aug 2010

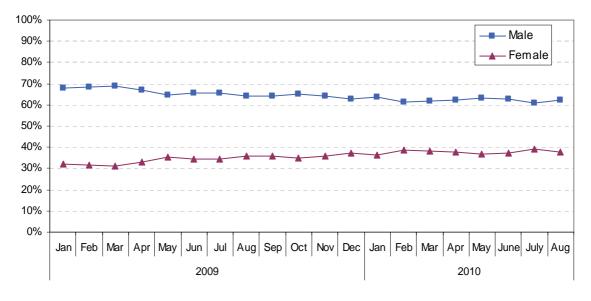
The seasonally adjusted series of the total registered as ASW, in which seasonal and calendar effects are removed, is also shown on Figure 1. From this perspective, the number of people registered as ASW in Jersey in August 2010 represents an increase of about 150 compared with the relatively stable level seen throughout the first six months of 2010.

## Registered ASW by gender

More than three-fifths (62%) of people registered as ASW on 31<sup>st</sup> August 2010 were men (810 individuals).

As Figure 2 shows, the proportion of the total number of ASW who were women increased during 2009 and early 2010, from 32% in January 2009 (representing 270 women) to 39% in February 2010 (510 women). During the last six months this proportion has remained at around 37% to 39%, with 490 women registered in both July and August 2010.

 $<sup>^3</sup>$  The total number of adults receiving Income Support without work will be greater than this figure, which represents the number registered on 31<sup>st</sup> August 2010 as ASW.



## Figure 2 – Percentage of people registered as ASW by gender, Jan 2009 - Aug 2010

## Registered ASW by age

On 31<sup>st</sup> August 2010 more than two-fifths (44%) of all people registered as ASW in Jersey were under the age of 25, with more than a quarter of the total (26%) being teenagers aged 16-19 years.

Figure 3 shows the numbers registered as ASW by age of individuals for the last four months, from May to August 2010.

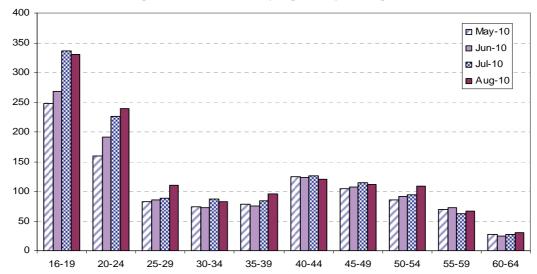


Figure 3 – Individuals registered as ASW by age, May – Aug 2010

Figure 4 shows the age distribution for people under 25 years of age who were registered as ASW in May to August 2010. The modal age for each of the last four months was 18 years.

Of the 330 teenagers who were registered as ASW at the end of August 2010, 100 were on the Advance to Work scheme.

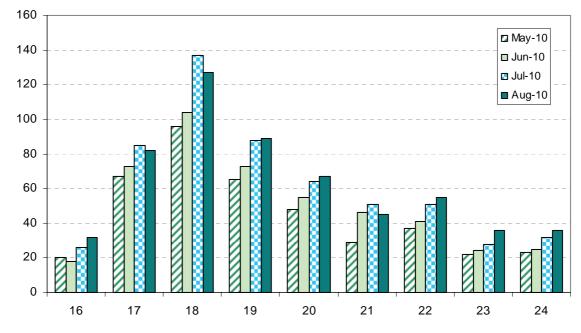

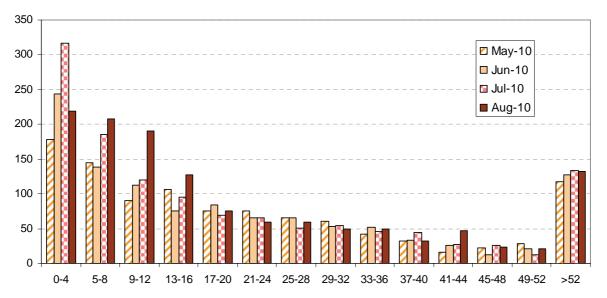


Figure 4 – Individuals under the age of 25 registered as ASW, May - Aug 2010

## **Duration as ASW**

Almost half (48%) of all people registered as ASW on 31<sup>st</sup> August 2010 had been registered for fewer than 13 weeks (approximately 3 months). About 10% of the total (130 individuals) had been registered as ASW for more than a year - see Figure 5.





About 100 fewer people had registered in the latest 4 weeks compared to the corresponding number as at 31<sup>st</sup> July 2010.

## **Occupation and Industry**

Individuals working in some occupations and industries of the economy, notably in the Finance sector, often seek employment through private agencies instead of registering with the Social Security Department. Such occupations and industries will, therefore, be under-represented in the ASW numbers. Nevertheless, the change over time for all recorded occupations and industries will be informative.

## Occupation

## Table 1 – Recorded occupation of last employment of individuals registered as ASW

Occupation <sup>₄</sup>	June 2010	July 2010	August 2010
Managers and Senior Officials	6%	5%	5%
Professional	2%	3%	3%
Associate Professional and Technical	7%	7%	7%
Administrative and Secretarial	12%	13%	12%
Skilled Trades	18%	18%	19%
Personal Service	6%	6%	6%
Sales and Customer Service	16%	15%	14%
Process, Plant and Machine Operatives	2%	2%	3%
Elementary Occupations	30%	30%	32%

As Table 1 shows, almost a third of people registered as ASW in August 2010 had worked in the category of "Elementary occupations", and almost a fifth in "Skilled Trades" (see Notes for example occupations within the different categories).

## Industry

The totals for each reported industry have been aggregated into groups of similar industries in Table 2.

# Table 2 – Recorded industry of last employer of individuals registered as ASW, Percentage of all reported industries

Industry	June 2010	July 2010	August 2010
Banking, Miscellaneous Insurance, Finance and Business	19%	19%	17%
Miscellaneous professional and domestic Services	19%	18%	19%
Retail and Wholesale, Motor repairs and sales	17%	16%	15%
Construction and allied trades, mining and quarrying	15%	17%	18%
Public Administration, including States Trading committees	8%	8%	8%
Hotels, restaurants, pubs and clubs	7%	6%	7%
Educational establishments and medical services	5%	5%	5%
Transport and Communications	4%	3%	4%
Manufacturing and Engineering	4%	4%	4%
Fishing, Agriculture and Horticulture	3%	2%	3%

Statistics Unit 23<sup>rd</sup> September 2010

<sup>&</sup>lt;sup>4</sup> Standard Occupational Classification SOC2000.

## Standard Occupational Classification (SOC 2000):

Example occupations within each category:

## **Managers and Senior Officials**

managers and senior offices in public and private sectors.

#### Professional

science professionals, civil engineers, pharmacists, veterinarians, teachers, lawyers, judges, chartered accountants, architects, social workers, librarians, clergy.

### **Associate Professional and Technical**

science technicians, engineering technicians, nurses, dental technicians, physiotherapists, youth workers, police officers (sergeant and below), artists, actors, graphic designers, journalists, sport coaches, air traffic controllers.

### Administrative and Secretarial

office clerks, secretaries, personal assistants, receptionists, book-keepers, telephonists.

### **Skilled Trades**

farmers, gardeners, fishermen, mechanics, electricians, telecommunication engineer, computer engineer, bricklayers, plumbers, carpenters, plasterers, tailors, printers, butchers, bakers, chefs.

#### **Personal Service**

nursing auxiliaries and assistants, care assistants, home carers, animal care, leisure and travel assistants, travel agents, hairdressers, nursery nurses, childminders, education assistants, housekeepers.

#### Sales and Customer Service

sales assistants, retail cashiers, call centre agents, check out operators, customer care occupations, telephone sales person.

#### **Process, Plant and Machine Operatives**

plant and machine operatives, fork-lift truck drivers, taxi cab drivers, chauffeurs, bus drivers, van drivers, construction operatives.

#### **Elementary Occupations**

farm workers, labourer, packers, postal workers, messengers, couriers, hotel porters, kitchen and catering assistants, waiters, bar staff, domestic cleaners, security guards.

## Annex

Table A1: Number of individuals registered as ASW, Ja	an 2009 – Aug 2010⁵
---	---------------------

		Male	Female	Total	Seasonally adjusted total
2009	Jan	570	270	840	790
	Feb	700	320	1,020	890
	Mar	720	330	1,050	1,000
	Apr	620	300	920	960
	Мау	560	300	870	970
	Jun	630	330	960	950
	Jul	620	320	940	940
	Aug	580	320	910	930
	Sep	580	330	910	960
	Oct	650	350	1,000	1,020
	Nov	700	390	1,090	1,090
	Dec	700	420	1,120	1,130
2010	Jan	770	440	1,200	1,150
	Feb	810	510	1,320	1,180
	Mar	730	450	1,180	1,130
	Apr	710	430	1,140	1,180
	Мау	670	390	1,060	1,150
	Jun	690	420	1,110	1,130
	Jul	760	490	1,250	1,250 (r)
	Aug	810	490	1,290	1,310

<sup>&</sup>lt;sup>5</sup> Numbers are rounded independently to the nearest 10; hence components may not sum to totals. (r) seasonally adjusted figure revised.